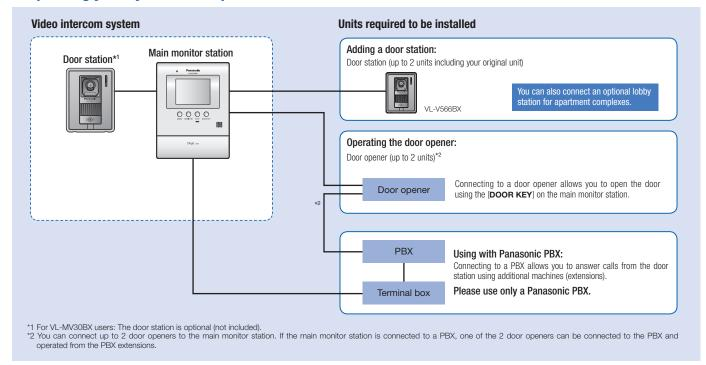
Panasonic

Wired Video Intercom VL-SV30



Key Features

- •3.5 inch Colour TFT LCD: Main monitor lets you clearly identify visitors.
- Picture Recording Function: Up to 30 images of visitors can be recorded.
- Hands-free Talking: When you receive a call from a door station, you can monitor the visitor on the monitor display and talk hands-free.
- Electric Lock Release Support (Door Opener): The door lock can be easily and quickly released using the main monitor station.
- Easy Replacement: Since the door station and main monitor have a 2-wire connection, you can easily install them in place of an existing door bell.
- Night Vision with infrared LEDs
- Expanding your system with optional units



Accessory Information

For the Main Monitor Station: Mounting bracket \times 1, Wood screws (4 mm x 16 mm) \times 2 For the Door Station: Mounting base \times 1, Wood screws (3.8 mm x 20 mm) \times 2

Optional Accessories



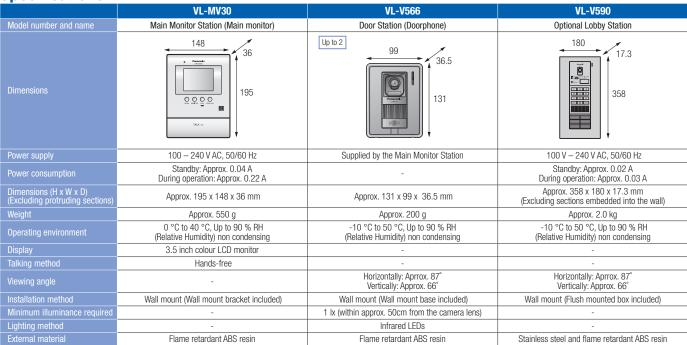


Relative Product

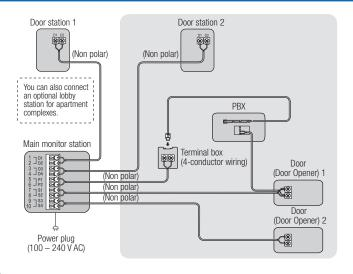


VL-MV30 x 1, VL-V566 x 1

Specifications



Wiring schematic diagram



Wire type and length

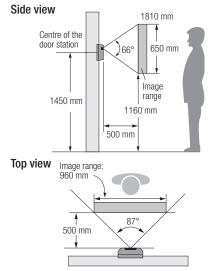
• Wire (between the main monitor station and the door station):

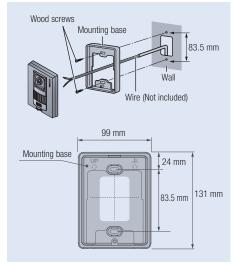
Туре	Distance	Loop resistance
General cable CAT-3	Maximum 50 m	- 10 Ω or lower
General cable 22 AWG (ø 0.65)	Maximum 100 m	

• Wire (between the main monitor station and PBX): Type: General cable CAT-3 or 22 AWG (ø 0.65) Distance: Maximum 100 m

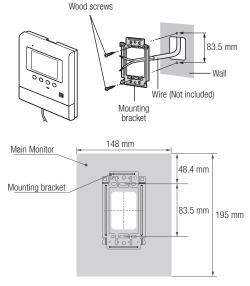
Installing the Doorphone

• Example: Installation height is 1450 mm (standard position).





Installing the Main Monitor



- The actual product may vary slightly from photograph.
 Weights and dimensions are approximate.
 Design and Specifications are subject to change without notice. . These products may be subject to export control regulations

Important

afety Precaution; carefully read the operating instructions and installation manual before using this product